





200 SERIES LOW PRESSURE DIAPHRAGM GAUGE ACCESSORIES

MODEL NO.	25-200	25-210	25-224	40-200
CONNECTION				
Black Rear Flange (BLRF)	—	—	—	—
304SS Rear Flange (SSRF)	—	—	—	—
Black Front Flange (BLFF)	—	—	—	—
304SS Front Flange (SSFF)	—	—	—	—
Chrome Front Flange (CFF)	—	—	—	—
Stainless Steel Case (SSC)	—	—	—	—
Glass Lens (GL)*	—	—	—	—
Safety Glass Lens (SG)*	—	—	—	—
Plexiglass Lens (PL)	—	—	—	—
Recalibrator Lens (RL)	—	—	—	—
Red Set Pointer (SP)	—	—	—	—
Maximum Indicating Pointer (MIP)	—	—	—	—
SS Bezel w/U-Clamp (SSBU)	—	—	—	—
Black Bezel w/U-Clamp (BBU)	—	—	—	—
Black Cover Ring (BCR)	—	—	—	—
Stainless Steel Cover Ring (SSCR)	—	—	—	—
Chrome Cover Ring (CCR)	—	—	—	—
Laser Marking (LM)	—	—	—	—
Stainless Steel Tagging (ST)	—	—	—	—
Orifice - Brass Press Fit 0.3mm (BP3)	—	—	—	—
Orifice - Brass Threaded 0.3mm (BT3)	—	—	—	—

STANDARD ORIFICE FOR 200 SERIES GAUGE IS 0.3 mm THREADED.

* A steel, stainless or chrome cover ring must be additionally ordered when lenses other than plexiglass are utilized on all 200 Series models.